
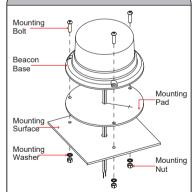
# B16-REVO LED Rotating Beacon



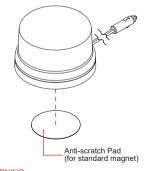


## 3 Bolt Mount



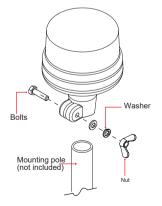
- 1. Drill holes on the mounting surface for the wire-exit and mounting bolts.
- 2. Secure the beacon onto the mounting surface with mounting bolts.

# **Magnetic Mount**



### WARNING:

WAKNING:
It is not recommended to use magnetically mounted warning devices on outside of vehicle in motion. Usage is at the sole risk and responsibility of the user.
(For moving vehicles, please use Power Mags)



# **WIRING**

RED: To +VDC

BLACK: To Chassis Ground (-)

FP#	FLASH PATTERNS
1	Rotator [R65]